

Dream Big Quilting * * *

Teacher: Brenda Ashley

This class includes:

- Use your new <u>Luminaire</u> fills to custom quilt a hydrangea panel.
- Complete your quilt with a flange binding.

Fri., Jan. 31, March 13 **12:00 - 4:30** 2 Workshops * Fee: \$60 **Brother Luminaire**





NEW

Ocean Odyssey

Teacher: Cindy Dawson & Juanita Lehman

This class includes:

- Applique with your embroidery
- Squaring embroideries & piecing the quilt top.
- Mitering quilt borders.

Thurs., Jan. 16, Feb. 13, 27 1:30 - 5:00 3 Workshops Fee: \$90





Directions: Take I-81 to Exit 9, Maugans Ave. (toward McDonald's). Go to the 4th stoplight and turn left onto Marsh Pike. Wilson's is on the left

Saturday 9am -2pm 73576 Marsh Pike Hagerstown, ND 21742 301.790.3526 Dream Pike Hagerstown, ND 21742 301.790.3526 Waynesboro, PA Main St. (Rt. 16) 70

Quilt As You Go 🛠 🛠 🛠



Teacher: Brenda & Kathy

This class includes:

- Embroider & quilt your blocks at the same time with no need for extra hooping.
- Assemble your pre-quilted blocks and learn the magic for the no-show seams.

Tues., Jan. 14, Feb. 11, March 24 1:30 - 5:00

3 Workshops * Fee: \$90



AccuQuilt Club

Eleanor Burns GO! Sampler 🗱 🗱

Teacher: Donna Wilhide

This class will give you tips, tricks, and confidence for using your cutter and Qube. You will make enough blocks to complete a sampler, by piecing them on point with setting triangles.

Tues., Jan. 14, Feb. 11, Mar. 17, Apr. 7 9:30 - 12:30

4 Workshops * Fee: \$120



Piecing technique Workshops

Jelly Roll Rug ₩ ₩

Teacher: Donna Wilhide

These rugs become addictive to sewers. Since there's no cutting it's fun to sew; plus you'll see results really fast.

2 Options:

Mon., Jan. 20 * 9:30 - 2:00 Sat., Feb. 22 * 9:30 - 2:00 1 Workshop * Fee: \$50

Quick Cuddle Blanket 寒 寒

Teacher: Donna Wilhide

This class includes:

- Working with stretch fabrics like minkee & gauze.
- Mitering...the back becomes your border and binding.

2 Options:

Sat., Jan. 18 * 9:30 - Done Tues., Feb. 18 * 9:30 - Done 1 Workshop * Fee: \$50

Saturday Option



* *



Lets Miter Borders & Bind 🔀 🔀

Teacher: Juanita Lehman

This class includes:

Evening Option

Class 1 • Easy Piecing

Class 2 • Mitering border fabrics

Class 3 • Stop hand binding & conquer machine binding

Evening Option:

Tues., Feb. 4, 25, March 31

5:30 - 8:30

3 Workshops * Fee: \$90

Optional Quilting:

See Exclusive Brother Quilting available Thurs., March 5 ❖ 9:30 - 12:30 1 Workshop ❖ Fee: \$30



Remember:

January is trade-up month to the Brother Luminaire!

Luminaire Promo Happening NOW!

Includes Free Upgrade

4 REASONS to Buy your Luminaire at WILSON'S

- 1 Exclusive classes for teaching Brother features.
- 2 Brother Luminaires furnished in our classroom.
- Service can be scheduled while you wait, with parts in stock.
 - 4 Skilled staff and teachers with samples to prove it.



Rag Quilt 🔀

Teacher: Donna Wilhide

This class includes:

- Easy cutting
- Easy layout
- Easy quilting
- Easy piecing
- Slightly harder snipping for the ragged edge.

This will be your favorite because it's so snuggly!

Tues., Jan. 28, Feb. 25 * 9:30 - 1:00

2 Workshops * Fee: \$60



Teacher: Donna Wilhide

Calling all accomplished quilters for a challenge! Create this mariners compass sampler using foundation piecing techniques and curved piecing. You'll cherish this masterpiece for years.

Mon., Feb. 24, Mar. 23, Apr. 13, May 4

9:30 - 1:00

4 Workshops * Fee: \$120



Winding Ways * * * *

Teacher: Donna Wilhilde

This class includes:

- Organize your colors to achieve the illusion of a circle.
- Precise piecing with curves.

Tues., March 3, 31 * 9:30 - 1:00 2 Workshops * Fee: \$60





Bargello % % % % Teacher: Donna Wilhide

This bargello quilt starts with regular strip sets...not individual blocks sewn together. This "quiltby-number" technique takes guess work out of the construction process. Cutting the strips in different widths gives the illusion of a rounder curve and twist to the shape. Very cool!!

Mon., Feb. 3, March 9

9:30 - 1:00

2 Workshops * Fee: \$60



Purses

Hobo Bag ⋈ ⋈ ⋈

Teacher: Cindy Dawson

Kathy's newest love! If you love bags, you'll absolutely have to have several of these in your collection. A new color for every season.

Thurs., Jan. 23, 30 1:30 - 5:00

2 Workshops * Fee: \$60



Large Carry All Bag *** * *** Teacher: Cindy Dawson

This class involves:

- Embroidery placement of your letters (because it's more than 1 hooping).
- · Basic construction of bag & handles.
- · Ruffles for detail.

Thurs., Feb. 6, 20 * 1:30 - 5:00 3 Workshops * Fee: \$90 **Brother**



Remember:

January is trade-up month to the Brother Luminaire!

Luminaire Club \longrightarrow

Teacher: Kathy Martin

We will meet once a month for continued education that allows you to dig deeper into cool features on your Luminaire.

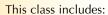
Fri., Feb. 14 9:30 - 11:00 OR 1:30 - 3:00 Fri., March 20 9:30 - 11:00 OR 1:30 - 3:00

Free classes with membership

In the Hoop Project







A zipper install.

Thurs., March 12 * 1:30 - 5:00 1 Workshop 🚸 Fee: \$40 **Brother**







Embroidery Workshops

Bobbi's Baby **Buddies** * *

Teacher: Bobbi Beard



This class teaches:

- Basic embroidery set-up & stabilizing.
- Basic squaring of blocks & piecing.
- Quilting in the hoop with Brother

Tues., Feb. 4, March 10, 24 9:30 - 12:30 3 Workshops * Fee: \$90 Pfaff • Viking • Brother



Quilted Runner * *





Saturday Class

Teacher: Kathy & Bobbi

This class includes:

Class 1 • Embroidering the cross stitch.

Class 2 • Piecing the runner.



Class 3 • Learning quilting techniques built into your brother.

Sat., Feb. 1, 15, March 7 * 9:30 - 1:00 3 Workshops * Fee: \$90 **Brother Exclusive**

Flower Dance * * * * Teacher: Brenda Ashley









This quilt has gorgeous flowers appliqued in the hoop.

This class includes:

- Prepping and stabilizing fabrics for hooping.
- Embroidering flower appliques in the hoop.
- · Cutting blocks with the GO!
- Piecing. Including easier way for half and quarter triangles.

Fri., Feb. 7, 28, April 3, May 8 1:30 - 5:00 4 Workshops * Fee: \$120 **Pfaff** • Viking • Brother



January is trade-up month to the Brother Luminaire!

Precise placement is always the technique in question about all embroideries.

The following classes will give you the repetition you need to conquer your precision placement skills.

Brother Table Topper & wilson's Club



Teachers: Kathy Martin

In this class:

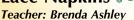
- Learn placement with your camera
- Miter borders
- Use **hemstitching** for a hem





Mon., Jan. 13, 27 💠 4:30 - 7:30 2 Workshops * Fee: \$60 **Brother Exclusive**

Lace Napkins \approx



Hemstitch your linen, then place a gorgeously digitized lace motif on the corners.

This class includes:

- Use of a wing needle with proper stitches for hemming.
- Learn to make lace with your embroidery machine.









Registration Policy

To be eligible to take a class at Wilson's,

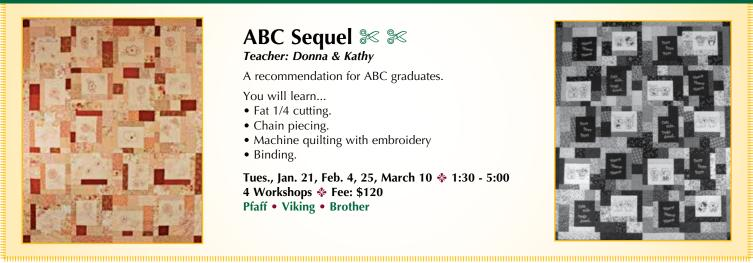
- you must purchase your fabrics here. We sell top-quality
- fabrics that give your project the best results possible.

are designed by our staff exclusively for the inspiration and enjoyment of our loyal

Thank you for your understanding.

The embroidery classes customers who have purchased a machine and supplies at Wilson's.

Good option for NEW embroidery owners as well!



ABC Sequel * *

Teacher: Donna & Kathy

A recommendation for ABC graduates.

You will learn...

- Fat 1/4 cutting.
- Chain piecing.
- Machine quilting with embroidery
- Binding.

Tues., Jan. 21, Feb. 4, 25, March 10 🍁 1:30 - 5:00 4 Workshops * Fee: \$120 Pfaff • Viking • Brother



Butterfly Wallhanging \times \times \times

Teacher: Brenda Ashley

Accuguilt feathers Wilson's Club are arranged to make this awesome butterfly.

This class includes:

- Cutting with the Go!
- Applique embroidery
- Placement options for multiple hoopings
- Detailed quilting around applique

This class will be using the projector in the Luminaire.

Thurs., Mar. 12 * 9:30 - 12:30

Thurs., Mar. 26 * 9:30 - 3:00 Full day of embroidery Thurs., Apr. 30 💠 9:30 - 3:00 Full day of quilting

3 Workshops * Fee: \$120

Brother Luminaire



Owners Classes

Thank you for your new machine purchase. We are committed to making sure you enjoy your new machine.

We cover basic threading do's and dont's, tensions, adjustments of width and lengths, needles, stippling, programing, applique, correct hooping, resizing designs, rotation, mirror image, precise placement, scanning and making a design, and more.

Good understanding of your machine is the first step to a life of enjoyment. There are always time slots getting added, so if you don't see times that work for you, call us.

Luminaire Class 1 Luminaire Class 2

Luminaire Class 3

Pfaff Icons Pfaff Icons Fri., Jan. 17 * 9:30 - 11:30 Fri., Jan. 31 * 9:30 - 11:30 Fri., Feb. 7 * 9:30 - 11:30

Thurs., Jan. 30 * 9:30 - 11:30 Thurs., Feb. 6 * 9:30 - 11:30

Remember:

January is trade-up month to the Brother Luminaire!



Teacher: Donna Wilhide & Kathy Martin

Have you ever fell in love with a quilt design and then realized it was a hand pattern? Well, now with your new Brother, you can convert hand work into a machine embroidery design. Awesome! Right? This quilt class will open your creative mind to lots of possibilities. You will accomplish efficiency with your camera & scanner. We also converted the piecing to be cut with the

Mon., Jan. 13, Feb. 17, March 16, April 20

4 Workshops * Fee: \$120 **Brother Exclusive**







Machine Quilting BY KATHY

Basix Edge to Edge & * wilson's Club

Teacher: Kathy Martin

"Edge to edge" is a term used in long arm quilting when you want an all over pattern stitched on a pieced top. Unleash the features in your Brother to create this amazing quilting.

Tues., Jan. 21 * 9:30 - 12:30 1 Workshop * Fee: \$30 Brother



Exclusive Brother Quilting & & &

Teacher: Kathy Martin


Class includes:



Quilting your blocks.

 Learn icons associated with sizing, cropping out blocks, etc.

Thurs., March 5 % 9:30 - 12:30 1 Workshop % Fee: \$30 Brother



Luminaire Upgrade Wilson's Club NEW

Class 🗶 💥

Teacher: Kathy Martin

The newest upgrade on the Luminaire has an amazing sashing technique.

Class includes:

 All the steps required to successfully start and complete a sashing with a design of your choice.

Thurs., March 19 * 1:30 - 4:30 1 Workshop * Fee: Free Luminaire Exclusive



Remember:

January is trade-up month to the Brother Luminaire!

While we're still bundled in for winter, let's get ready for next year's Christmas!

Starry Night



Teacher: Cindy Dawson

This beautiful wall decor requires no precise placement. Simply embroider all the pieces, then stitch them together for this perfect mosaic. Wilson's Club

Fri., Jan. 24, March 6 9:30 - 1:00 2 Workshops * Fee: \$60 Pfaff • Viking • Brother



Through the Woods * * wilson's Club

Teacher: Brenda Ashley

Lets be ready for our favorite time of year early! A winter/Christmas wallhanging that could be large enough for the center of a quilt, if you added borders.

This class includes:

 Lots of embroidery placement techniques.

Thurs., Jan. 16, Feb. 13, March 19 9:30 - 1:00 3 Workshops * Fee: \$90



Santa Placemat, Table Runner 🔀 🔀

Teacher: Brenda Ashley

This class includes:

- Embroidery Santa in the hoop.
- Second class is for quilting & binding.

Fri., Jan. 17, 24 * 1:30 - 4:30 2 Workshops * Fee: \$60







Dog or Cat Quilt * * Teacher: Brenda Ashley



This class includes:

- Basic embroidery, including combining designs.
- Applique in the embroidery hoop.
- Stipple techniques (if you have the Brother you can learn auto fill).
- Binding.

Fri., Feb. 21, March 27, May 1 * 9:30 - 1:00 3 Workshops * Fee: \$90 Pfaff • Viking • Brother



Remember:

January is trade-up month to the Brother Luminaire!

Basic Embroidery * *

Teacher: Brenda Ashley

This class includes:

- Basic embroidery set-up.
- Piecing skills to assemble your embroidery for a whole cloth.
- · Learning placement for continuous embroidery.

Sat., Jan. 25, Feb. 29, March 21 9:30 - 1:00 3 Workshops * Fee: \$90 **Pfaff • Viking • Brother**





Deer Wall Hanging & Wilson's Club

Teacher: Brenda Ashley

This class includes:

- Embroidery set-up & basics.
- Mitering borders...the uniqueness of the border on this quilt adds the finishing touch.

Mon., Feb. 17, Mar. 30 1:30 - 5:00 2 Workshops * Fee: \$60 **Pfaff** • Viking • Brother



Through the Garden * * * *

Teacher: Brenda Ashley



- Proper stabilizer choices.
- Color charts for all designs.
- Piecing layout of quilt top
- Prairie point borders

9:30 - 1:00 3 Workshops * Fee: \$90 **Pfaff Icon • Viking Epic • Brother**

Thurs., Jan. 23, Feb. 20, April 9



Pre-Loved Brother Dream Embroidery Machine

Starts at \$141.67 monthly In-house warranty & owner's classes are included!



FULL SIZE EMBROIDERY 1/2 SIZE PRICE!

SHARE THE FUN. . . of Wilsons Club classes.

RELAX. . . in knowing there is service while you wait.

WE ARE HERE FOR YOU. . . our phones are answered by staff who owns the machine.

301.790.3526 🔷 iluv2quilt.com Experience Wilsons with your sewing machine purchase!

əsnoH uədo

Class Schedule + January - March, 2020

Closed Wednesday the first the first of the firs with the years of the bridge o

91 81 **4** L 91 13 7L 15 0 L 6 8 9 9 L 7 THUR MED **YAAUNAL**

Electronic Service Requested

Hagerstown, MD 21742 13516 Marsh Pike

24 10%

20% OFF Accu-quilt Dies 10% OFF Kits, Designs 20% OFF 2 yard cuts **FABRIC SALE**

Open House if you pay during the on class registration

Class 3: Basting and Quilting. You get to pick your method of machine

quilting because we'll show you all of them.

Class 2: Layout and Borders. You'll finish piecing your quilt top and

earn the correct way to add your borders.

Class 4: Binding. The very last step. So many people get tops done and get stuck on finishing. Wilson's is committed to seeing you through to

AIKING.

MHusqvarna

brother

JUKI

301.790.3526 **♦** ILUV2QUILT.COM

Gives you a sense of purpose

Stressed?...Bored?...Lonely?...Depressed?

Permit #208 Hagerstown, MD Paid U.S. Postage **GTS TASA9**

Promotes a sense of well-being

Relieves stress

Fills those bored moments

PFAFF

Class 1: Rotary cutting & speed piecing. This class is geared to teaching proper cutting so you can have fun and accuracy with speed piecing in

construction of your blocks.

ABC's of Quiltmaking 🦟

Feacher: Kathy Martin

Beginners Class

Mon., Feb. 3, 10, 24, March 9 🌞 2:00 - 5:30 4 Workshops * Fee: \$75